

Direct Arylation/Alkylation/Magnesiation of Benzyl Alcohols in the Presence of Grignard Reagents via Ni-, Fe-, or Co-Catalyzed sp³ C–O **Bond Activation**

Da-Gang Yu,[†] Xin Wang,^{†,‡} Ru-Yi Zhu,[†] Shuang Luo,[†] Xiao-Bo Zhang,[§] Bi-Qin Wang,[§] Lei Wang,[‡] and Zhang-Jie Shi*^{,†,⊥}

[†]Beijing National Laboratory of Molecular Sciences and Key Laboratory of Bioorganic Chemistry and Molecular Engineering of Ministry of Education, College of Chemistry, Peking University, Beijing 10087, China

[‡]Department of Chemistry, Huaibei Normal University, Anhui 235000, China

[§]College of Chemistry and Material Science, Sichuan Normal University, Sichuan 400061, China

¹State Key Laboratory of Organometallic Chemistry, Shanghai Institute of Organic Chemistry, Chinese Academy of Sciences, Shanghai 200032, China

Supporting Information

ABSTRACT: Direct application of benzyl alcohols (or their magnesium salts) as electrophiles in various reactions with Grignard reagents has been developed via transition metal-catalyzed sp³ C-O bond activation. Ni complex was found to be an efficient catalyst for the first direct cross coupling of benzyl alcohols with aryl/alkyl Grignard reagents, while Fe, Co, or Ni catalysts could promote the unprecedented conversion of benzyl alcohols to benzyl Grignard reagents in the presence of "hexylMgCl. These methods offer straightforward pathways to transform benzyl alcohols into a variety of functionalities.

lcohols broadly exist in nature and can also be easily A synthesized from carbonyl compounds or alkenes. Owing to their low toxicity and cost, direct transformations of alcohols to valuable chemicals has attracted much attention in organic synthesis.¹ In classical organic chemistry, alcohols (or their salts) always act as the nucleophiles and reductants. Recent advances have demonstrated that alcohols could be applied as efficient electrophiles in not only Brønsted/Lewis acid-promoted Friedel-Crafts reaction² but also transition metal-catalyzed hydrogen-borrowing reactions.³ Meanwhile, Brønsted/Lewis acid-promoted and/or transition metal-catalyzed reductions of alcohols have also been reported.⁴ Herein, we demonstrate that benzyl alcohols (or their magnesium salts) can not only act as electrophiles in Ni-catalyzed cross coupling but also undergo Fe-, Ni-, or Co-catalyzed direct magnesiation with different Grignard reagents via sp³ C–O bond activation (Scheme 1).

Scheme 1. Catalytic Transformations of Benzyl Alcohols with Different Grignard Reagents via Fe-, Ni-, or Co-Catalyzed sp³ **C–O Bond Activation**

Ar
$$R \leftarrow \frac{RMgX}{[Ni]}$$
 Ar $H \leftarrow \frac{RMgX}{[Fe], [Ni] \text{ or } [Co]}$ Ar $MgCl$
 $R = Ar', Bn, Me$
 $X = Cl, Br$

Transition metal-catalyzed cross-coupling reactions are important and powerful tools to construct carbon-carbon bonds.⁵ Compared with the reactions of aryl/alkenyl electrophiles,^{6,7} application of alkyl electrophiles in cross couplings has been less investigated, which may arise from their difficult oxidative addition and reductive elimination as well as other competitive side reactions (e.g., β -H elimination).⁸ Compared with alkyl halides, alcohols are much more desirable because of their low toxicity and easy availability. However, due to the high bond dissociation energy of the C–O bond,⁹ good coordinative ability and low leaving ability of the OH⁻ group, and easy oxidation through β -H elimination, protection of the hydroxyl group and simultaneous activation of the C-O bond are commonly required. For example, alkyl sulfonates have been applied in various cross-coupling reactions.¹⁰

Obviously, direct transformation of alcohols is much more step- and atom-economic as well as environmentally benign. With the efforts to achieve this goal, highly active alcohols, such as allylic, allenic, and propargylic alcohols, have been directly employed in cross-coupling reactions by several groups.¹ Recently, in a significant contribution, Yi reported the Rucatalyzed C-H alkylation of alkenes and phenols with general alcohols.¹² To date, direct cross coupling of benzyl alcohols has never been achieved, although benzyl carbonates, carboxylates, phosphates, and ethers have been applied in various cross couplings by several groups, including ours.¹³

With the success of activation of sp² C-O bond in naphthoxides via Ni catalysis,¹⁴ we planned to apply this idea to sp³ C-O bond cleavage of alkoxides. The choice of benzyl alcohol at the initial stage was inspired by the relatively higher reactivity of such an sp³ C-O bond⁹ and the importance of diarylmethanes, which are a common structural motif in biologically active drugs¹⁵ and supramolecular structures,¹⁶ as desired products.

2-Naphthylmethanol 1a was chosen as the standard substrate, and relatively inexpensive MeMgBr was used as the base to

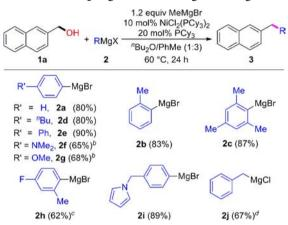


Received: January 20, 2012 Published: August 25, 2012

Journal of the American Chemical Society

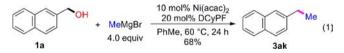
With the optimized conditions, we investigated the scope of Grignard reagents (Table 1). Various arylmagnesium bromides,





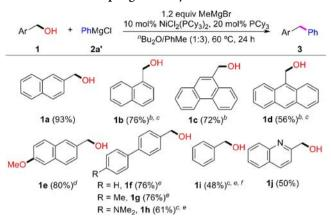
^{*a*}Reaction conditions: 0.2 mmol of **1a**, 2.0 equiv of **2**, 1.2 equiv of MeMgBr, 10 mol% of NiCl₂(PCy₃)₂, 20 mol% of PCy₃ in a mixture of 0.75 mL of PhMe and 0.25 mL of "Bu₂O at 60 °C under N₂ for 24 h. ^{*b*} 30 °C. ^{*c*} 22 h. ^{*d*} 48 h.

including those with steric hindrance (2b, 2c, 2h), showed good efficiency. Moreover, Grignard reagents with electron-donating groups (2f, 2g) showed good reactivity even at 30 °C. It is important to note that both sp² C-OMe (2g) and C-F bonds (2h) can survive in the reaction and can further undergo orthogonal cross coupling with different organometallic reagents.^{19,20} Heterocycles such as pyrrole (2i) can also be tolerated. Besides aryl Grignard reagents, benzylmagnesium chloride (2j) also showed good reactivity. Unfortunately, alkyl and alkenyl Grignard reagents were not suitable for this transformation. In some cases, some coupling products were observed, accompanied by a small amount of reductive product 2-methylnaphthalene (4a). To our delight, in the presence of a bidentate phosphine ligand, 1,1'-bis(dicyclohexylphosphino)ferrocene (DCyPF),^{18a} Ni(acac)₂ showed good activity in methylation of 1a under similar reaction conditions (eq 1). The product 3ak was obtained in 68% yield, along with 9% of 4a (please refer to Table 3).



The substrate scope of benzylic alcohols was further surveyed with PhMgCl (2a') as the coupling partner (Table 2). Benzylic alcohols involving fused rings, such as 1b-1d, afforded the desired products in moderate to good yields. When 1e was applied in the reaction, both C–O bonds were cleaved and the diphenylated product was obtained with good efficiency. Although the simple benzylic alcohol showed low reactivity under identical conditions, the conversion and yield could be significantly promoted by using a bidentate ligand, 1,2-bis(dicyclohexylphosphino)ethane (DCyPE),^{17b} to replace the

Table 2. Cross Coupling of Benzyl Alcohols 1 with 2a' a



^{*a*}Reaction conditions same as in Table 1. ^{*b*}30 °C. ^{*c*}48 h. ^{*d*}Both of the C–O bonds were phenylated. ^{*e*}10 mol% of DCyPE was used instead of 20 mol% of PCy₃. ^{*f*}GC yield with *n*-decane as an internal standard.

additional PCy₃. Under this modified condition, 4-biphenylmethanols **1f**-**h** with different substituents and even simple benzyl alcohol **1i** showed credible reactivity. Notably, quinolin-2ylmethanol (**1j**) is also applicable, albeit with relatively low conversion and yield. α -Arylated benzylic alcohols also worked but showed lower reactivity. For example, **1k** could only afford **3ka** in 40% yield (eq 2).

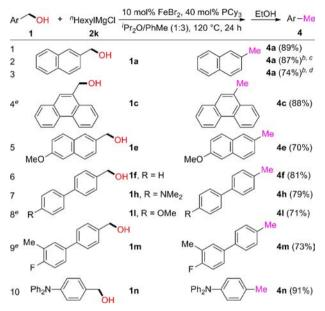
Ph
2-Np
OH + PhMgCl
$$\frac{10 \text{ mol}\% \text{ NiCl}_2(\text{PCy}_3)_2}{\text{^{''}Bu}_2\text{O/PhMe (1:3), 120 °C, 64 h}}$$
 Ph
1k 2a' 40% 3ka

As mentioned above, reductive products were observed when alkyl Grignard reagents were used. Inspired by this observation, we searched for efficient methods to reduce benzyl alcohols. Previously, Pd, Ru, Au, Rh, and other metals showed activity in catalytic reduction of benzyl alcohols.^{2,4} However, iron catalysts, which are much less expensive and nontoxic, have never been applied in this reaction.²¹ After systematic screening, we were pleased to find that various iron catalysts exhibited good reactivity to afford the reductive product in the presence of "hexylMgCl (**2k**) (Table S2). Moreover, several cobalt and nickel salts, such as CoCl₂ and Ni(acac)₂ (Table 3, entries 2 and 3), also showed good activity, while copper salts gave a very low efficiency (Table S2), which indicated that the contaminant from copper might not be the active catalyst in this reaction.²²

Under the optimized conditions, reduction of different benzyl alcohols was conducted (Table 3). Beside benzylic alcohols involving fused rings (1a, 1c, and 1e), biphenylmethanol derivatives 1f-m and even simple benzyl alcohol 1n (Table 3, entries 6–10) could be reduced well. It is noteworthy that many functional groups, such as amino group and sp² C–OMe and C–F bonds, are well tolerated (Table 3, entries 5–10).

In the initial mechanistic investigation, we hypothesized that reduction arose from β -H elimination of an alkyliron complex and reductive elimination. Two possible catalytic cycles with different active catalysts were proposed (Scheme S1). As we know, the alkene would be generated in the process of β -H elimination. To prove these hypotheses, we applied 1tetradecylmagnesium chloride in the reaction. As expected, the tetradecene was detected as a byproduct (Scheme S2). Moreover, several deuterium-labeled alkyl Grignard reagents were synthesized to confirm the source of "H" in final products

Table 3. "Reduction" of Different Benzyl Alcohols 1^a



^{*a*}Reaction conditions: 0.2 mmol of **1**, 3.5 equiv of **2k**, 10 mol% of FeBr₂, 40 mol% of PCy₃ in a mixture of 0.75 mL of PhMe and 0.25 mL of ^{*i*}Pr₂O at 120 °C under N₂ for 24 h. ^{*b*}GC yields with *n*-decane as an internal standard. ^{*c*}10 mol% of CoCl₂ as the catalyst. ^{*d*}10 mol% of Ni(acac)₂ as the catalyst. ^{*e*}48 h.

(Scheme S3). To our surprise, no D-incorporation was observed in **4e** when the hexa-deuterium-labeled alkyl Grignard reagent was used (eq 3), which indicated that the "H" did not come from Grignard reagent and excluded these two proposed mechanisms (Scheme S1).

To unveil the real source of "H", we did several isotopic tracking experiments. We tested $1e-d_2$ as the substrate, toluened₈ as solvent, and exchange with THF-d₈, but no D-incorporation was observed (Scheme S3). In a pleasant surprise, we found that mono-deuterium-labeled product $4a-d_1$ (92% D) was obtained in 84% yield when the reaction of 1a was quenched with CD₃OD after 8 h (eq 4), in strong support of benzylic C–M bond

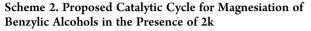
$$1a + 2k \xrightarrow{10 \text{ mol}\% \text{ FeBr}_2}{40 \text{ mol}\% \text{ PCy}_3} \left[2\text{-NpCH}_2\text{MgCl}\right] \xrightarrow{\text{CD}_3\text{OD}}{2\text{-NpCH}_2\text{D}} (4)$$

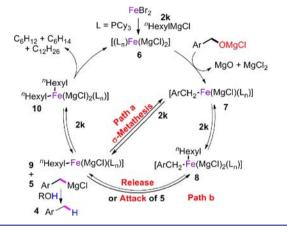
$$\frac{10 \text{ mol}\% \text{ FeBr}_2}{120 \text{ °C}, 8 \text{ h}} 5a \xrightarrow{\text{S4}\% \text{ yield}}{92\% \text{ D}}$$

formation. Due to the catalytic amount of FeBr₂, we concluded that benzyl Grignard reagent **5a** was formed. Beside protons, carbon-based electrophiles were used to trap the generated **5a** to construct C–C bonds.²³ For example, when BnBr was used as the electrophile, the desired product **3aj** was obtained, albeit with relatively low efficiency (eq 5). Although formations of new

Grignard reagents via transition metal-catalyzed hydromagnesiation or carbomagnesiation of alkynes and alkenes have been disclosed,²⁴ to our knowledge, this is the first example of transition metal-catalyzed magnesiation of a C–O bond in alcohols.²⁵

Based on our results and previous mechanistic studies of iron catalysis,²¹ we put forward a new possible mechanism (Scheme 2). An inorganic Grignard reagent $[(L_n)Fe(MgCl)_2]$ (6), formed





in situ in the presence of **2k** and PCy₃, was the active catalytic species and underwent the following catalytic cycle.^{21e} Oxidative addition of benzylic C–O bond and release of magnesium salts generated 7, which underwent transmetalation with **2k** to generate a more stable benzyl Grignard reagent **5** and iron complex **9**.²⁴ The latter was attacked by **2k** to afford **10**, which further underwent β -H elimination and/or reductive elimination to regenerate the active catalyst **6**.^{21e} Transmetalation of 7 with **2k** can proceed through σ -metathesis (Path a), or attack of **2k** followed by release of **5** (Path b), both of which are hypothesized to be reversible.

In conclusion, we have developed the first nickel-catalyzed cross coupling and an unprecedented iron-, nickel-, or cobaltcatalyzed magnesiation of benzylic alcohols in the presence of different Grignard reagents via sp^3 C–O bond activation. The coupling affords an atom- and step-economic transformation of benzylic alcohols to construct important diarylmethanes under mild conditions. The new pathway to directly generate benzyl Grignard reagent from alcohols is theoretically important, offering the potential for generation of organometallic reagents from alcohols via transition metal catalysis. Further investigations to understand the reaction mechanism, expand the substrate scope, and carry out other novel transformations of alcohols are underway in our laboratory.

ASSOCIATED CONTENT

S Supporting Information

Brief experimental details; spectral data for products. This material is available free of charge via the Internet at http://pubs. acs.org.

AUTHOR INFORMATION

Corresponding Author

zshi@pku.edu.cn

Notes

The authors declare no competing financial interest.

ACKNOWLEDGMENTS

Support of this work by NSFC (No. 20925207, 21072010, 20821062) and the "973" Project from the MOST of China (2009CB825300) is gratefully acknowledged.

REFERENCES

(1) Comprehensive Organic Transformations: A Guide to Functional Group Preparations, 2nd ed.; Larock, R. C., Ed.; Wiley: New York, 1999. (2) Debleds, O.; Gayon, E.; Vrancken, E.; Campagne, J.-M. Beilstein J.

Org. Chem. 2011, 7, 866.

(3) (a) Dobereiner, G. E.; Crabtree, R. H. Chem. Rev. 2010, 110, 681.
 (b) Guillena, G.; Ramón, D. J.; Yus, M. Chem. Rev. 2010, 110, 1611.

(c) Watson, A.; Williams, J. M. J. Science 2010, 329, 635.
 (d) Gunanathan, C.; Milstein, D. Acc. Chem. Res. 2011, 44, 588.

(d) Gunlindindi, C., Milstein, D. Het. Chem. Res. 2011, 11, 500.
(4) (a) Ranade, V. S.; Prins, R. Chem. Eur. J. 2000, 6, 313.
(b) Gevorgyan, V.; Rubin, M.; Benson, S.; Liu, J.-X.; Yamamoto, Y. J. Org. Chem. 2000, 65, 6179. (c) Yasuda, M.; Onishi, Y.; Ueba, M.; Miyai, T.; Baba, A. J. Org. Chem. 2001, 66, 7741. (d) Nishibayashi, Y.; Shinoda, A.; Miyake, Y.; Matsuzawa, H.; Sato, M. Angew. Chem. Int. Ed. 2006, 45, 4835. (e) Mirza-Aghayan, M.; Boukherroub, R.; Rahimifard, M. Tetrahedron Lett. 2009, 50, 5930.

(5) (a) Metal-Catalyzed Cross-coupling Reactions; Diederich, F., Stang, P. J., Eds.; Wiley-VCH: Weinheim, 1998. (b) Metal-Catalyzed Cross-Coupling Reactions, Diederich, F., Meijere, A., Eds.; Wiley-VCH: Weinheim, 2004.

(6) (a) Jana, R.; Pathak, T. P.; Sigman, M. S. Chem. Rev. 2011, 111, 1417. (b) Suzuki, A. Angew. Chem., Int. Ed. 2011, 50, 6722. (c) Negishi, E.-i. Angew. Chem., Int. Ed. 2011, 50, 6738.

(7) Reviews: (a) Lin, Y.; Yamamoto, A. In Topics in Organometallic Chemistry: Activation of Unreactive Bonds and Organic Synthesis; Murai, S., Ed.; Springer: New York, 1999. (b) Gooßen, L. J.; Gooßen, K.; Stanciu, C. Angew. Chem., Int. Ed. 2009, 48, 3569. (c) Knappke, C. E. I.; Jacobi von Wangelin, A. Angew. Chem., Int. Ed. 2010, 49, 3568. (d) Yu, D.-G.; Li, B.-J.; Shi, Z.-J. Acc. Chem. Res. 2010, 43, 1486. (e) Rosen, B. M.; Quasdorf, K. W.; Wilson, D. A.; Zhang, N.; Resmerita, A.-M.; Garg, N. K.; Percec, V. Chem. Rev. 2011, 111, 1346. (f) Li, B.-J.; Yu, D.-G.; Sun, C.-L.; Shi, Z.-J. Chem. Eur. J. 2011, 17, 1728. (g) McGlacken, G. P.; Clarke, S. L. ChemCatChem 2011, 3, 1260. (h) Tobisu, M.; Chatani, N. ChemCatChem 2011, 3, 1410. (i) So, C. M.; Kwong, F. Y. Chem. Soc. Rev. 2011, 40, 4963. (j) Sellars, J. D.; Steel, P. G. Chem. Soc. Rev. 2011, 40, 5170.

(8) Selected reviews: (a) Luh, T. Y.; Leung, M. K.; Wong, K. T. *Chem. Rev.* **2000**, *100*, 3187. (b) Netherton, M. R.; Fu, G. C. *Adv. Synth. Catal.* **2004**, *346*, 1525.

(9) Handbook of Bond Dissociation Energies in Organic Compounds; Luo, Y.-R., Ed.; CRC Press: Boca Raton, FL, 2005.

(10) (a) Burns, D. H.; Miller, J. D.; Chan, H.-K.; Delaney, M. O. J. Am. Chem. Soc. 1997, 119, 2125. (b) Terao, J.; Watanabe, H.; Ikumi, A.; Kuniyasu, H.; Kambe, N. J. Am. Chem. Soc. 2002, 124, 4222.
(c) Netherton, M. R.; Fu, G. C. Angew. Chem., Int. Ed. 2002, 41, 3910.
(d) Zhou, J.; Fu, G. C. J. Am. Chem. Soc. 2003, 125, 12527. (e) Terao, J.; Todo, H.; Watanabe, H.; Ikumi, A.; Kambe, N. Angew. Chem., Int. Ed. 2004, 43, 6180. (f) Ito, S.; Fujiwara, Y.-i.; Nakamura, E.; Nakamura, M. Org. Lett. 2009, 11, 4306.

(11) (a) Chuit, C.; Felkin, H.; Frajerman, C.; Roussi, G.; Swierczewski, G. J. Chem. Soc., Chem. Commun. 1968, 1604. (b) Chung, K.-G.; Miyake, Y.; Uemura, S. J. Chem. Soc., Perkin Trans. 2000, 1, 15. (c) Kabalka, G. W.; Dong, G.; Venkataiah, B. Org. Lett. 2003, 5, 893. (d) Tsukamoto, H.; Sato, M.; Kondo, Y. Chem. Commun. 2004, 1200. (e) Yoshida, M.; Gotou, T.; Ihara, M. Chem. Commun. 2004, 1124. (f) Yoshida, M.; Gotou, T.; Ihara, M. Tetrahedron Lett. 2004, 45, 5573. (g) Manabe, K.; Nakada, K.; Aoyama, N.; Kobayashi, S. Adv. Synth. Catal. 2005, 347, 1499. (h) Tsukamoto, H.; Uchiyama, T.; Suzuki, T.; Kondo, Y. Org. Biomol. Chem. 2008, 6, 3005.

(12) These processes were proposed to undergo Ru-catalyzed C–H activation followed by C–O bond activation: (a) Lee, D.-H.; Kwon, K.-H.; Yi, C. S. *Science* **2011**, 333, 1613. (b) Lee, D.-H.; Kwon, K.-H.; Yi, C. S. *J. Am. Chem. Soc.* **2012**, *134*, 7325.

(13) (a) Kuwano, R.; Yokogi, M. Org. Lett. 2005, 7, 945.
(b) McLaughlin, M. Org. Lett. 2005, 7, 4875. (c) Kuwano, R.; Yokogi, M. Chem. Commun. 2005, 5899. (d) Molander, G. A.; Elia, M. D. J. Org. Chem. 2006, 71, 9198. (e) Kuwano, R.; Yu, J.-Y. Heterocycles 2007, 74, 233. (f) Ohsumi, M.; Kuwano, R. Chem. Lett. 2008, 37, 796. (g) Yu, J.-Y.; Kuwano, R. Org. Lett. 2008, 10, 973. (h) Guan, B.-T.; Xiang, S.-K.; Wang, B.-Q.; Sun, Z.-P.; Wang, Y.; Zhao, K.-Q.; Shi, Z.-J. J. Am. Chem. Soc. 2008, 130, 3268. (i) Taylor, B. H.; Swift, E. C.; Waetzig, J. D.; Jarvo, E. R. J. Am. Chem. Soc. 2011, 133, 389. (j) Greene, M. A.; Yonova, I. M.; Williams, F. J.; Jarvo, E. R. Org. Lett. 2012, 14, 4293. (k) Kuwano, R. J. Syn. Org. Chem. Jpn. 2011, 69, 1263.

(14) (a) Yu, D.-G.; Li, B.-J.; Zheng, S. F.; Guan, B.-T.; Wang, B.-Q.; Shi, Z.-J. Angew. Chem., Int. Ed. **2010**, 49, 4566. (b) Yu, D.-G.; Shi, Z.-J. Angew. Chem., Int. Ed. **2011**, 50, 7097.

(15) (a) Gangjee, A.; Devraj, R.; Queener, S. F. J. Med. Chem. **1997**, 40, 470. (b) Long, Y.-Q.; Jiang, X.-H.; Dayam, R.; Sachez, T.; Shoemaker, R.; Sei, S.; Neamati, N. J. Med. Chem. **2004**, 47, 2561.

(16) (a) Conn, M. M.; Rebek, J. Chem. Rev. **1997**, 97, 1647. (b) Jasat, A.; Sherman, J. C. Chem. Rev. **1999**, 99, 931.

(17) Recent C–O bond activation in carboxylates: (a) Huang, K.; Li, G.; Huang, W.-P.; Yu, D.-G.; Shi, Z.-J. *Chem. Commun.* 2011, 7224.
(b) Muto, K.; Yamaguchi, J.; Itami, K. J. Am. Chem. Soc. 2012, 134, 169.
(c) Ehle, A. R.; Zhou, Q.; Watson, M. P. Org. Lett. 2012, 14, 1202 and refs therein.

(18) Recent C-O bond activation in carbamates and carbonates: (a) Kuwano, R.; Shimizu, R. Chem. Lett. 2011, 40, 913. (b) Huang, K.; Yu, D.-G.; Zheng, S.-F.; Wu, Z.-H.; Shi, Z.-J. Chem. Eur. J. 2011, 17, 786. (c) Quasdorf, K. W.; Antoft-Finch, A.; Liu, P.; Silberstein, A. L.; Komaromi, A.; Blackburn, T.; Ramgren, S. D.; Houk, K. N.; Snieckus, V.; Garg, N. K. J. Am. Chem. Soc. 2011, 133, 6352. (d) Silberstein, A. L.; Ramgren, S. D.; Garg, N. K. Org. Lett. 2012, 14, 3796 and refs therein. (19) Recent C-O bond activation in ethers: (a) Sergeev, A. G.; Hartwig, J. F. Science 2011, 332, 439. (b) Tobisu, M.; Yamakawa, K.; Shimasaki, T.; Chatani, N. Chem. Commun. 2011, 47, 2946. (c) Xie, L. G.; Wang, Z. X. Chem. Eur. J. 2011, 17, 4972. (d) Zhao, F.; Yu, D.-G.; Zhu, R.-Y.; Xi, Z.-F.; Shi, Z.-J. Chem. Lett. 2011, 40, 1001. (e) Yeung, C. S.; Hsieh, T. H. H.; Dong, V. M. Chem. Sci. 2011, 2, 544. (f) Ogiwara, Y.; Kochi, T.; Kakiuchi, F. Org. Lett. 2011, 13, 3254. (g) Wang, C.; Ozaki, T.; Takita, R.; Uchiyama, M. Chem. Eur. J. 2012, 18, 3482 and refs therein

(20) Tobisu, M.; Xu, T.; Shimasaki, T.; Chatani, N. J. Am. Chem. Soc. **2011**, 133, 19505 and refs therein.

(21) There are some examples of iron-catalyzed cross coupling via sp² C–O bond activation. Selected reviews: (a) Bolm, C.; Legros, J.; Le Paih, J.; Zani, L. Chem. Rev. 2004, 104, 6217. (b) Fürstner, A.; Martin, R. Chem. Lett. 2005, 34, 624. (c) Czaplik, W. M.; Mayer, M.; Cvengroš, J.; Jacobi von Wangelin, A. ChemSusChem 2009, 2, 396. (d) Mancheňo, O. G. Angew. Chem., Int. Ed. 2011, 50, 2216. Selected examples: (e) Fürstner, A.; Leitner, A. Angew. Chem., Int. Ed. 2002, 41, 609. (f) Fürstner, A.; Leitner, A.; Méndez, M.; Krause, H. J. Am. Chem. Soc. 2002, 124, 13856. (g) Cahiez, G.; Habiak, V.; Gager, O. Org. Lett. 2008, 10, 2389. (h) Li, B.-J.; Xu, L.; Wu, Z.-H.; Guan, B.-T.; Sun, C.-L.; Wang, B.-Q.; Shi, Z.-J. J. Am. Chem. Soc. 2009, 131, 14656.

(22) Buchwald, S. L.; Bolm, C. *Angew. Chem., Int. Ed.* **2009**, *48*, 5586. (23) We thank referees for their instructive and important suggestions. For the formation of benzyl Grignard reagents with other methods, see: Stoll, A. H.; Krasovskiy, A.; Knochel, P. *Angew. Chem., Int. Ed.* **2006**, *45*, 606 and refs therein.

(24) Selected reviews: (a) Shinokubo, H.; Oshima, K. Eur. J. Org. Chem. 2004, 2081. (b) Nakamura, E.; Yoshikai, N. J. Org. Chem. 2010, 75, 6061. Recent works: (c) Hata, T.; Sujaku, S.; Hirone, N.; Nakano, K.; Imoto, J.; Imade, H.; Urabe, H. Chem. Eur. J. 2011, 17, 14593. (d) Shirakawa, E.; Ikeda, D.; Masui, S.; Yoshida, M.; Hayashi, T. J. Am. Chem. Soc. 2012, 134, 272 and refs therein.

(25) For allylic ethers, see: Terao, J.; Watabe, H.; Watanabe, H.; Kambe, N. Adv. Synth. Catal. 2004, 346, 1674.